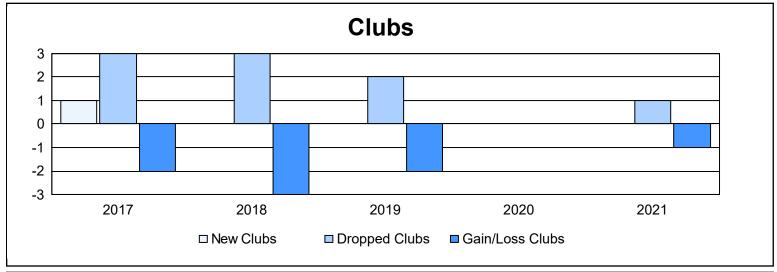
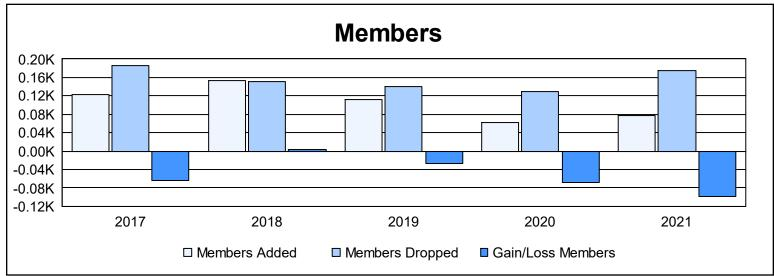
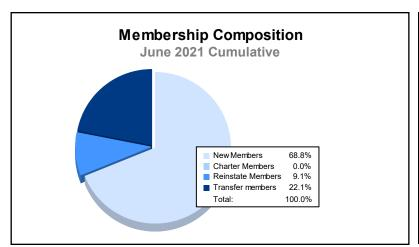
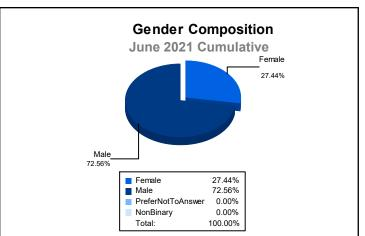
District 25 B As of June 2021 Cumulative

Year	New Clubs	Dropped Clubs	Gain/ Loss Clubs	New Members	Charter Members	Reinstate Members	Transfer Members	Total Member Added	Total Members Dropped	Gain/ Loss Members
2016-2017	1	3	-2	87	22	5	8	122	186	-64
2017-2018	0	3	-3	131	7	4	12	154	150	4
2018-2019	0	2	-2	102	2	4	5	113	141	-28
2019-2020	0	0	0	46	0	9	6	61	130	-69
2020-2021	0	1	-1	53	0	7	17	77	176	-99
Average	0	2	-2	84	6	6	10	105	157	-51









MBR0065 Page 2 of 2 11/15/2021 2:32:15AM